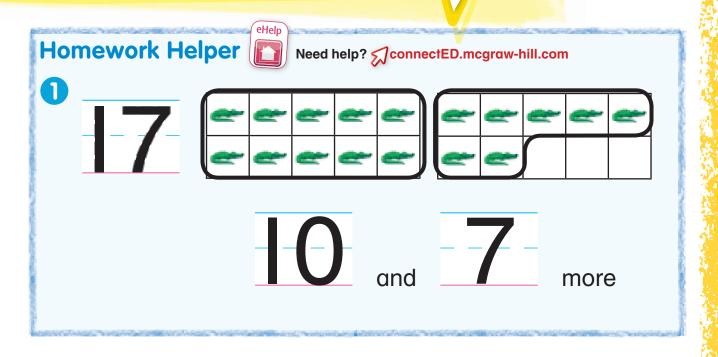
Name

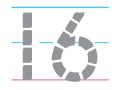
My Homework

Lesson 5

Take Apart Numbers 16 to 19



2



| 1 | 1 | 1 | 1 | 1 |
|---|---|---|---|---|
| 1 | | | | |

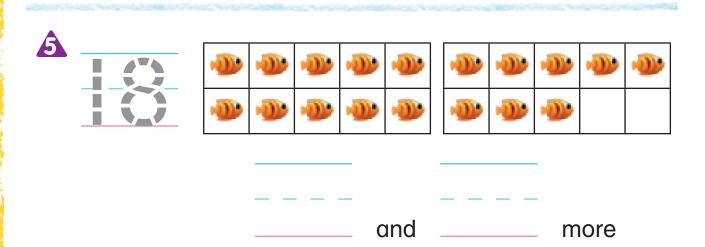
| 1 | 1 | 1 | 1 | 1 |
|---|---|---|---|---|
| 1 | | | | |

| | | anc | 1 | | |
|--|--|-----|---|--|--|

more



Directions: 1–2. Say the number. Trace it. Circle the group of objects that show 10. Write the number. Circle the group that shows some more. Write the number.





474

Directions: 3–5. Say the number. Trace it. Circle the group of objects that show 10. Write the number. Circle the group that shows some more. Write the number.

Math at Home Show your child 16 pieces of dry cereal. Have your child show the pieces in a group of 10 and a group of some more. Repeat with numbers 17, 18, and 19.